

Current Transfer Culture




CSU

- In 2015, California State University implemented "Graduation Initiative 2025" to increase graduation rates, eliminate equity gaps, and address the states workforce needs.
- CSU admissions is focused on regional admissions (prioritization) by giving priority to their students based on GPA and major course completion.
- The states economic stability has increased transfer admissions and enrollment in CSU

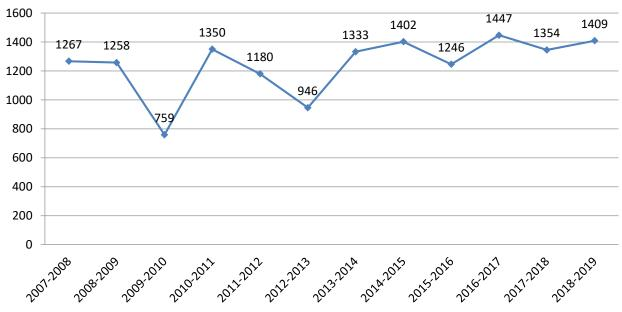
UC

- In 2015, UC President, Janet Napolitano establishes "Transfer Pathways" aligning all nine campuses major preparation courses.
- A "rocket-fueled" faculty effort to streamline majors across UC campuses allowing students eligibility to multiple campuses in the UC.
- Emphasis on TAG applications and prioritization based on GPA and major preparation.

CSU by the Numbers



Mt. SAC Transfers to the CSU

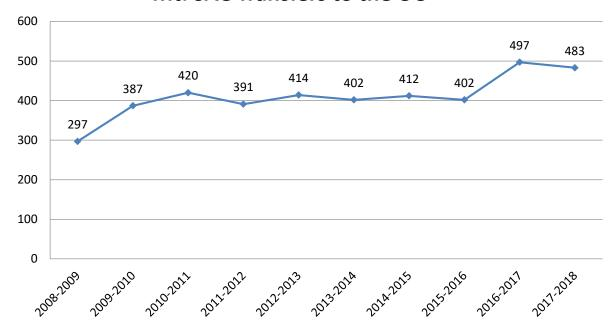


UC by the Numbers



Transfers

Mt. SAC Transfers to the UC



CSU Transfer by Ethnicity

and the second	
The state of the s	
1906	

NΛ÷	SAC Trans	fors to the	CSILby	Ethnicity	2017-2018
IVIL.	SAC Iransi	iers to the	; C2O DV	Ethnicity.	ZUT/-ZUT9

Ethnicity	CSU	% of Student Transfers
African American/Black	28	2.06%
Asian American	301	22.2%
Latinx	683	50.4%
Pacific Islander	2	0.14%
Native American	2	0.14%
Non- Resident/Undocumented	106	7.8%
Two or More Races	42	3.1%
White	142	10.4%
Unknown	48	3.5%
TOTAL	1354	

UC Transfer by Ethnicity

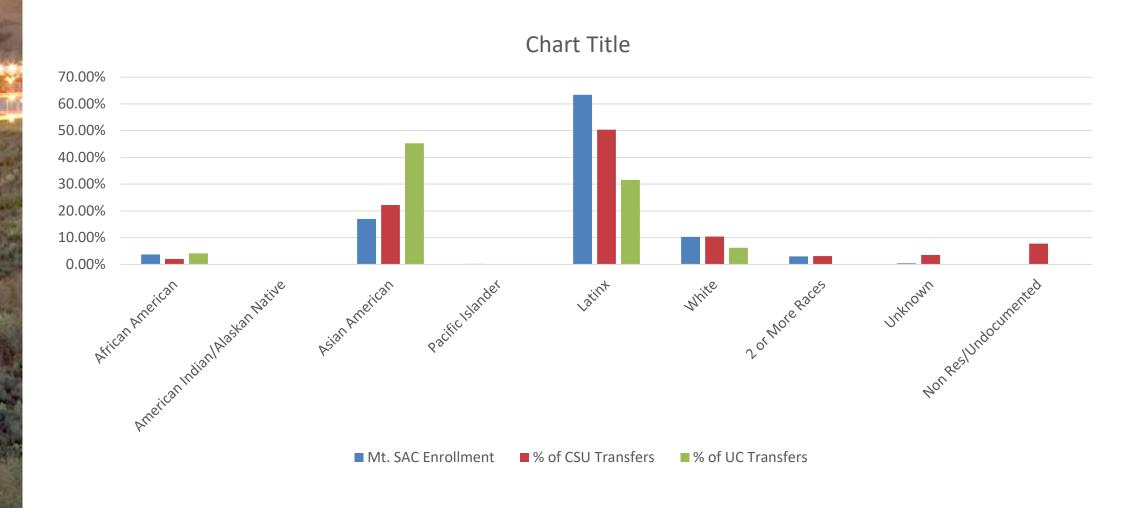
The state of the s	
1/10 mm 1/20 1/20 1/20 1/20 1/20 1/20 1/20 1/20	
CLASSIC MATRICING TO LAKE SHOW	
CHECKER PROPERTY OF THE PROPER	
POST AND DESCRIPTION OF THE PARTY OF THE PAR	
LANCE CAR III TO	
Maria Maria Carlo	
100 PM	
A CONTRACTOR OF THE PARTY OF TH	
THE RESERVE AND ADDRESS OF THE PARTY OF THE	
Control of the Contro	
Control of the Contro	
STATE OF THE PERSON NAMED IN	
STATE OF THE PERSON NAMED IN	
THE RESERVE AND DESCRIPTION OF THE PARTY OF	
A STATE OF THE PERSON NAMED IN COLUMN 2 IN	
THE PERSON NAMED IN COLUMN	
THE RESERVE OF THE PERSON NAMED IN	
The second secon	
A STATE OF THE PARTY OF THE PAR	
A STATE OF THE PARTY OF THE PAR	
A COLUMN TO SERVICE STATE OF THE PARTY OF TH	
のである。 1000年を1000年の日本のアードラートのできる。 1000年の日本のアードラートのできる。 1000年の日本のアードラートのできる。 1000年の日本のアードラートのできる。 1000年の日本のアードラートのできる。 1000年の日本のアードラートのできる。 1000年の日本のアードラートのできる。 1000年の日本のアードラートのできる。 1000年の日本のアードラートのできる。 1000年の日本のアードラートのできる。 1000年の日本のアードラートのできる。 1000年の日本のアードラートのできる。 1000年の日本のアードラートのできる。 1000年の日本のアードラートのできる。 1000年の日本のアードラートのできる。 1000年の日本のアードラートのできる。 1000年の日本のアードラートのできる。 1000年の日本のアードラートのできる。 1000年の日本のアードラートのできる。 1000年の日本のアードのできる。 1000年の日本のできる。 1000年の	
CONTRACTOR OF THE PARTY AND TH	
A CONTRACTOR OF THE PARTY OF TH	
CONTRACTOR OF THE PARTY OF THE	
THE RESERVE OF THE PERSON NAMED IN	
A STATE OF THE PARTY OF THE PAR	
STATE OF THE PARTY	
THE RESERVE OF THE PARTY OF THE	
THE RESIDENCE OF THE PARTY OF T	
CONTRACTOR OF THE PARTY OF THE	
Line of the second	
SHALL	
THE RESIDENCE OF THE PARTY OF T	
CONTRACTOR OF THE PARTY OF THE	
A VEST NAMED OF THE PARTY OF TH	
THE RESIDENCE OF THE PARTY OF T	
COLD COLD RECEIPTING AND ADDRESS.	
THE RESERVE OF THE PARTY OF THE	
THE RESERVE OF THE PERSON NAMED IN	
TO A STATE OF THE	
THE RESERVE OF THE PARTY OF THE	
AND DESCRIPTION OF THE PERSON	

Mt. SAC	: Transfers	to the	UC by	Fthnicity .	2017-2018
IVIL. SAL	. 11alisieis	to the		EUIIIICIUV.	ZOT/-ZOTO

Ethnicity	UC	% of Student Transfers
African American/Black	20	4.1%
Asian American	219	45.3%
Latinx	153	31.6%
Pacific Islander	N/A	N/A
Native American	N/A	N/A
Two or More Races	N/A	N/A
White	30	6.2%
Unknown	N/A	N/A
TOTAL	483	

CSU/UC Transfer by Ethnicity





Where are Mt. SAC Students Transferring?

Top CSU and UC Transfer Destinations for Mt. SAC Students				
	2013-2014	2014-2015	2015-2016	
Cal Poly Pomona	599	617	535	

	CSU Fullerton	175
CSU	CSU Los Angeles	256
	CSU Long Beach	94
	CSU Dominguez Hills	37
	UCLA	98
	UC Irvine	70
UC	UC San Diego	86

	Cal Poly Pomona	599	617	535	711	817
	CSU Fullerton	175	229	231	217	175
CSU	CSU Los Angeles	256	224	189	198	81
	CSU Long Beach	94	84	70	65	68
	CSU Dominguez Hills	37	46	46	39	41
	UCLA	98	108	104	111	100
	UC Irvine	70	78	77	133	101
UC	UC San Diego	86	70	57	43	69
	UC Riverside	54	45	56	65	92
	UC Berkeley	36	47	39	56	54

2016-2017

2017-2018

In-State Private Institutions – Transfer Numbers

Mt. SAC Transfers to In-State-Private

Academic Year	Transfers
2017-2018	283
2016-2017	276
2015-2016	310
2014-2015	423
2013-2014	325
2012-2013	354
2011-2012	396
2010-2011	399
2009-2010	336
2008-2009	265
2007-2008	364

Mt. SAC Transfers to In-State Private Colleges and Universities



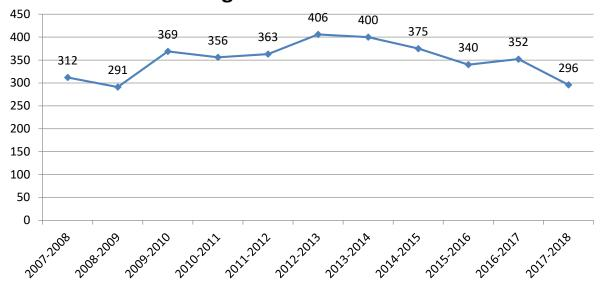
^[1] http://datamart.cccco.edu/Outcomes/Student Transfer Volume.aspx

Out-of-State Institutions – Transfer Numbers

Mt. SAC Transfers to Out-of-State

Academic Year	Transfers
2017-2018	296
2016-2017	352
2015-2016	340
2014-2015	375
2013-2014	400
2012-2013	406
2011-2012	363
2010-2011	356
2009-2010	369
2008-2009	291
2007-2008	312

Mt. SAC Transfers to Out-of-State Colleges and Universities



¹¹ http://datamart.cccco.edu/Outcomes/Student Transfer Volume.aspx

Mt. SAC Transfer Challenges/Issues



- CSU Los Angeles admission modifications have severely impacted Mt. SAC transfer rates reducing enrollment by 117 students from 2016-2017 to 2017-2018. CSULA once was the 2nd ranked CSU campus behind Cal Poly Pomona, now it ranks 3rd.
- UC admissions climate has focused primarily on the Transfer Admissions Guarantee (TAG) student, requiring high GPAs and specific-based majors (only offered via TAG). By enforcing TAG, UC continue to create an equity gap among students accepting the highest performing student and offering them priority towards their admissions.
- CSU admissions is focused on regional admissions (prioritization) by giving priority to their students based on GPA and major course completion. Mt. SAC students seeking to transfer outside of the region have a decreased chance of admissions, due to the minimum GPA admissions criteria placed on non-local students.
- The Transfer Center has been without a Director for approximately two-years, impacting the leadership and general services for students and efforts.
- Only 31% of Latinx students transfer to UC.

Mt. SAC Transfer Highlights



- Mt. SAC ranks 5th among California Community Colleges transferring students to CSU, in 2018-2019 with a total of 1,409.
- Mt. SAC ranks 7th among California Community Colleges transferring students to UC, in 2017-2018 with a total of 483.
- Mt. SAC ranks 5th among California Community Colleges transferring students to both CSU and UC, in 2017-2018 with a total of 1,837.
- Cal Poly Pomona has increased their acceptance and enrollment of Mt. SAC transfer students each year since 2016-2017. In 2017-2018, 817 students transferred which is a record high.
- UC Irvine and UC Riverside have increased their acceptance and enrollment of Mt. SAC transfer students.
 UC Irvine is now the #1 destination for Mt. SAC students to UC.
- Over 50% of Mt. SAC Latinx transfer students attend a CSU campus.
- 45% of Asian American transfer students attend a UC campus.
- African-American/Black students have a higher % transferring to UC at 4%, compared to CSU at 2%. The numbers may seem insignificant but it means that programs such as Aspire, Men of Color Initiative (MMI), and Equity efforts are making a positive impact.
- Added two Transfer Specialist within the past two years to increase services, eliminate equity gaps, and address transfer initiatives and partnerships.

THANK YOU!!!



Q and A