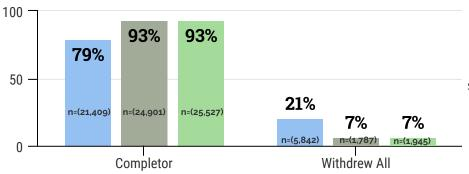
Spring 2020 Enrollment-Who Withdrew

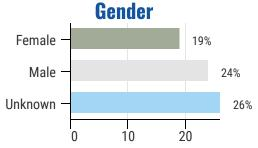


The percentage of students who ended the spring 2020 term without earning a single unit was 14% higher than the last two spring semesters. 21% of spring 2020 students ended the term without earning units. In 2019 and 2018 there were only 7% who did so.

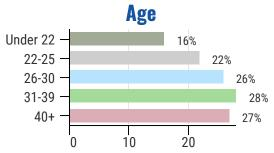
Spring 2019

Spring 2018

<u>Demographics of Students who Withdrew from All Classes</u>

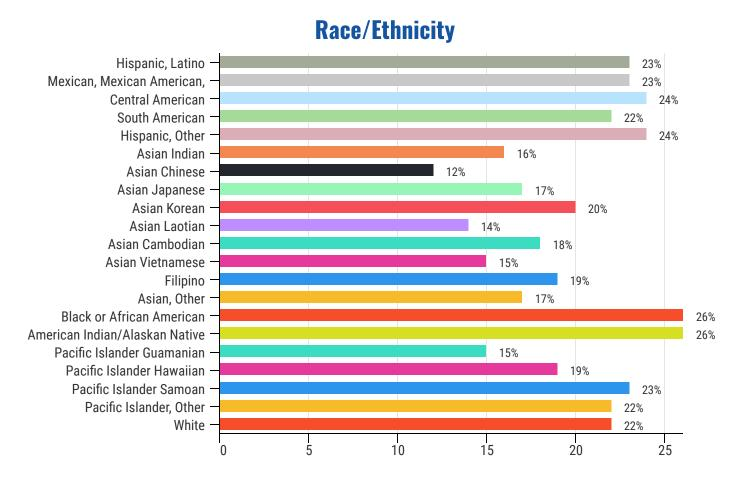


26% of the students whose gender was unknown or unstated withdrew from all spring 2020 units. This was true for 24% of male and 19% of female students.



Spring 2020

A greater percentage of older students withdrew from all of their classes than the younger students.



Students who identified as Black or African American and those who identified as American Indian/Alaskan Native had the highest complete withdrawal rates at 26%. Asian Chinese students saw the lowest rates at 12%.

Spring 2020 Student Enrollment

Percentage of Students Who Withdrew From All Classes

Ist Generation College Students







Foster Youth

Students with Disabilities





Military Veterans

AB540 Students (Dreamers)

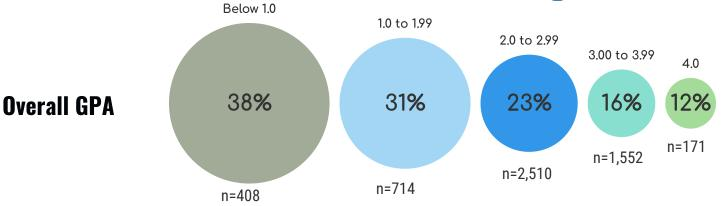


19%



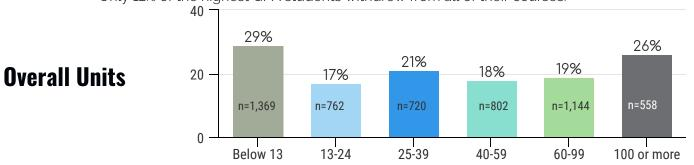
23%

Prior Academic Standing



38% of the students who began the term with less than an overall GPA of 1.0 withdrew from all of their classes.

Only 12% of the highest GPA students withdrew from all of their courses.



The students who began the term with least number of units and the most units earned overall had the highest rates of withdrawing from all of their classes.