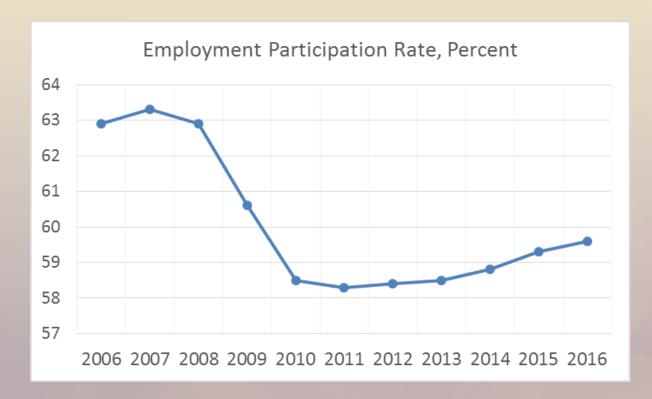
## California Community Colleges Challenges & Opportunities

Mt San Antonio College
Bill Scroggins
President & CEO
October 2016



#### Challenge: Jobless Recovery

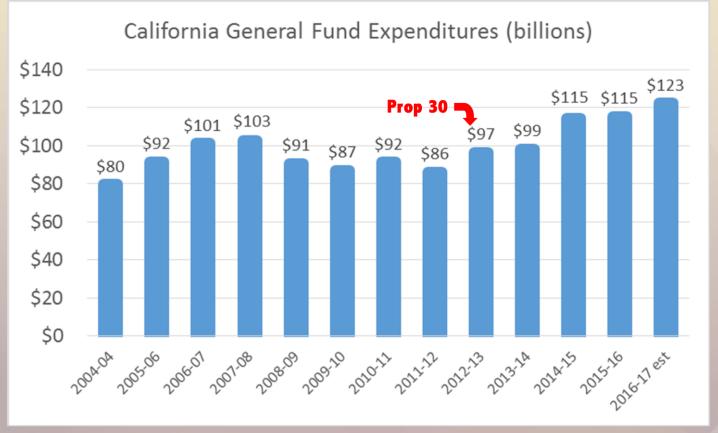


New Jobs pay 23% less than those lost in the recession

U.S. Bureau of Labor Statistics



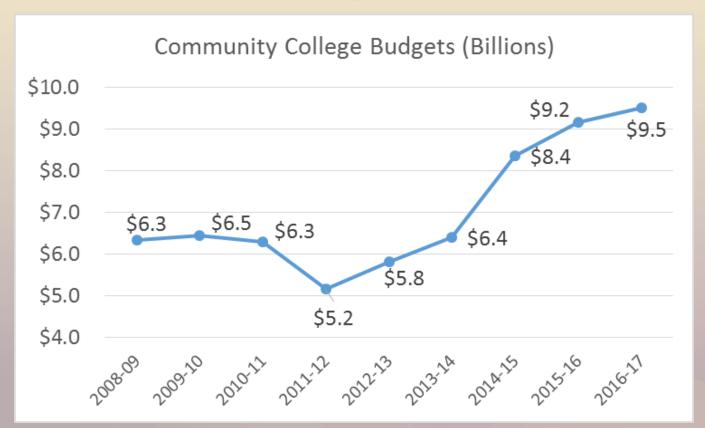
Opportunity: State Budget Recovery



Legislative Analyst Office



### Opportunity: Community College Budget Recovery



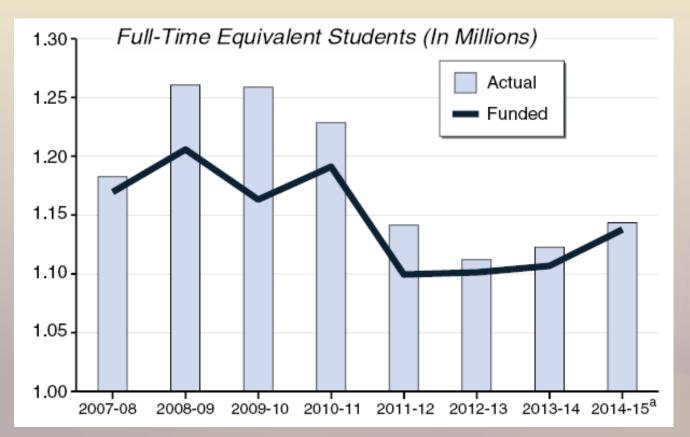
Funding:
Access
Success
Equity
Job Training

Can Mt. SAC Grow?

California Community College Chancellors Office



#### Challenge: Even with \$\$\$, System Growth is Slow

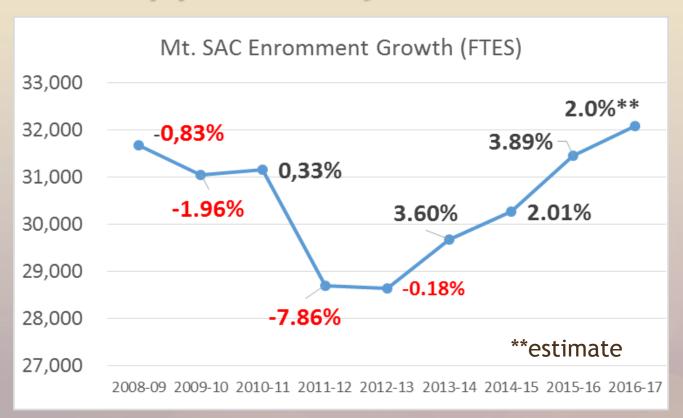


Communty
Colleges
Statewide
Have Not
Restored PreRecession
Enrollment
Can Mt. SAC
Grow Back?

California Community College Chancellors Office



#### Opportunity: Mt. SAC Growth



#### YES!!!

Spring 2013:

Wait List: 19,427 Enrolled: 29,631

Fill Rate: 96.6%

Spring 2016:

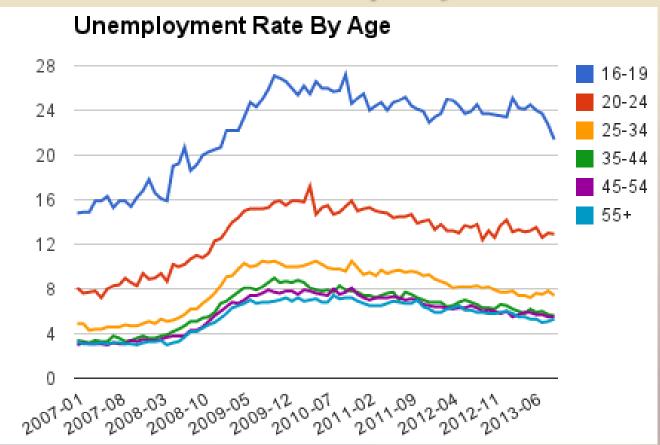
Wait List: 10,259

Enrolled: 32,233

Fill Rate: 87.8%



#### Challenge: Youth Unemployment



**Bureau of Labor Statistics** 



#### **Opportunity: Workforce Training**

- CCC Workforce Plan: 25 Recommendations
- 2016-17 Budget: \$200 M Workforce Funding
- Mt. SAC:
  - Largest CTE College in LA County: 7,720 FTES
  - High Job Placement/High Wages

Program	2 Yrs After	5 Yrs After
Aviation Science	\$66,741	\$76,187
Business Management	\$42,236	\$48,839
Computer & Network Tech	\$55,311	\$65,291
Electronic Systems Tech	\$49,495	\$55,340
Fire Technology	\$43,246	\$59,596
Paramedic	\$65,091	\$93,400
Psychiatric Technician	\$60,245	\$61,637

Salary Surfer at salarysurfer.ccco.edu



### Rank by degree attainment

	ink by acgree attainment	
1	Washington, D.C./Arlington-Alexandria, Va.	55.71%
2	Boston-Cambridge-Newton, Mass.	55.14%
3	San Francisco-Oakland-Hayward, Calif.	54.04%
4	Minneapolis-St. Paul-Bloomington, Minn.	51.96%
5	Seattle-Tacoma-Bellevue, Wash.	49.48%
6	Denver-Aurora-Lakewood, Colo.	49.01%
7	New York, N.Y./Newark-Jersey City, N.J.	46.98%
8	Pittsburgh, Pa.	46.06%
9	Baltimore-Columbia-Towson, Md.	46.01%
10	San Diego-Carlsbad, Calif.	45.25%
11	Portland-Hillsboro, Ore./Vancouver, Wash.	45.10%
12	Chicago-Naperville-Elgin, III.	44.92%
13	Atlanta-Sandy Springs-Roswell, Ga.	44.50%
14	Philadelphia, Pa./Camden, N.J./Wilmington, Del.	44.05%
15	St. Louis, Mo.	43.37%
16	Charlotte-Concord-Gastonia, N.C.	42.63%
17	Miami-Fort Lauderdale-West Palm Beach, Fla.	40.43%
18	Dallas-Fort Worth-Arlington, Texas	39.83%
19	Detroit-Warren-Dearborn, Mich.	39.75%
20	Los Angeles-Long Beach-Anaheim, Calif.	39.72%
21	Tampa-St. Petersburg-Clearwater, Fla.	39.51%
22	Phoenix-Mesa-Scottsdale, Ariz.	38.34%
23	Houston-The Woodlands-Sugar Land, Texas	37.18%
24	San Antonio-New Braunfels, Texas	35.27%
25	Riverside-San Bernardino-Ontario, Calif.	27.63%

#### Challenge: Degree Attainment Los Angeles Average **Inland Empire Below**

19	Detroit-Warren-Dearborn, Mich.	39.75%
20	Los Angeles-Long Beach-Anaheim, Calif.	39.72%
21	Tampa-St. Petersburg-Clearwater, Fla.	39.51%
22	Phoenix-Mesa-Scottsdale, Ariz.	38.34%
23	Houston-The Woodlands-Sugar Land, Tex	37.18%
24	San Antonio-New Braunfels, Texas	35.27%
25	Riverside-San Bernardino-Ontario, Calif.	27.63%

A Stronger Nation, Lumina Foundation, April 2016



#### Opportunity: BA in Community Colleges

- State: 15 Pilot Colleges offering BA's
- Mt. SAC on-campus Bachelor's Degrees
  - Nursing: thru Mt. St. Mary College
  - Business: thru University of La Verne
  - Aviation Mgt: thru Southern Illinois U
  - o Fire Science Mgt: thru Southern Illinois U

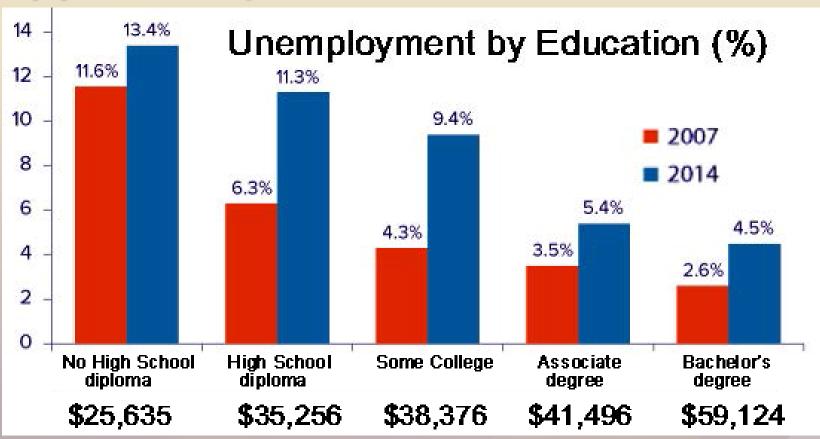








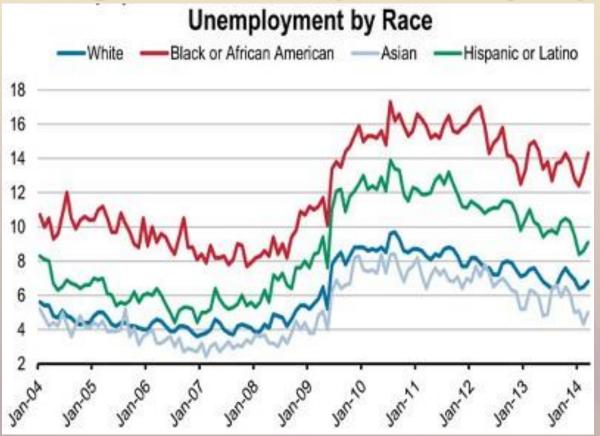
#### Opportunity: Education = Jobs & \$\$\$



Unemployment & Annual Earnings: U.S. Bureau of Labor Statistics, 2015



#### Challenge: Minority Unemployment





#### Opportunity: Mt SAC Deg/Cert/Transfer

Completion: Degree, Certificate, Transfer Ready (2009 cohort to 2015)

<b>Status on Entry</b>	<b>College Prepared</b>	Unprepared	Overall	
Statewide	70.0%	39.6%	47.1%	
Mt. SAC	75.7%	48.1%	50.7%	

Race/Ethnicity	% at Mt. SAC	Status on Entry	College Prepared	Unprepared	Overall
African-	3.64%	Statewide	62.4%	31.9%	35.2%
American		Mt. SAC	75.0%	50.8%	<b>52.2</b> %
Asian	21.89%	Statewide	80.9%	55.3%	64.3%
	21.89%	Mt. SAC	79.0%	70.0%	72.0%
Hispania	54.64%	Statewide	63.3%	35.1%	39.7%
Hispanic	34.04%	Mt. SAC	72.0%	39.5%	42.4%
White	11.53%	Statewide	69.9%	41.8%	51.4%
wille		Mt. SAC	72.0%	53.4%	55.6%

MT. SAC

#### Challenge: Legal Issues: Parking & Solar

Parking Garage





Solar Field

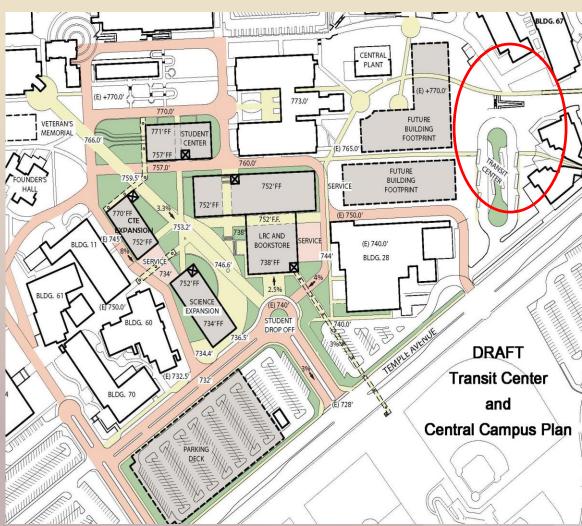


#### Opportunity: Bus Pass/Transit Center

Transportation:
Bus Transit Center
Partnership with
Foothill Transit

Transit Fee: \$9 Fall/Winter \$9 Spring/Summer

8,800 passes issued



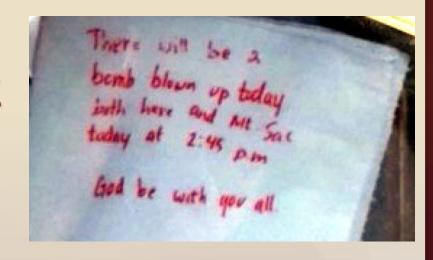




- Lot A:2 storey(not 5)
- Lot D:2 storey
- Lot F:4 storey
- Lot M: surface w/shuttle
- Lot R:tennis on top; park underground



# Challenge: Campus Safety: Bomb Threat Evacuation









#### Opportunity: Emergency Preparedness

Policy Group



**Alertus Mass** Communication System



**Incident Command** 

**EOC Director** 

Liaison Officer

Technical Advisor

Plan & Intel Section

Safety Officer

Scribes/Messengers

Logistics Section

Incident Commander

Sheriff

Fire

Emergency Plan LEVEL TWO

Finance & Admin Section



**Inside Door Locks** 

**Operations Section** 



Mt. SAC Has Turned Challenges into Opportunities and Opportunities into Success—for our Students and Our Community!

