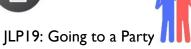


- 1. Click printer icon (top right or center bottom).
- 2. Change "destination"/printer to "Save as PDF."
- 3. Click "Save."





JLP19 Going to a Party (Chapter 13)

STOP: Before you begin this activity, open and follow recording instructions here

	F	Pair#		
Partner A:		Partner B:		
tudent ID:		Student ID:		
nstructor:		Instructor:		
.evel:	Date:	Level:	Date:	
All lin	ks in this activity direct to	the JLP Activities page on th	e LLC website. Find your	
ac	ctivity number and click the	e drop down to find links to v	videos, audio, and/or	
	weh	sites used in this activity.		

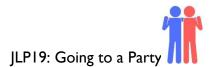
Section 1: Vocabulary Mastery

Instructions: Write the translation of the following words and phrases into Japanese. Try to use your book and your partner before using other materials or the internet. In the third column, draw a picture, write a note to yourself or put some kind of pronunciation guide for Japanese. Use the third column to help remember the word in Japanese.

	Vocabulary	Translation	Notes/Pictures/Pronunciation Guide (anything to help you)
I. Pai	rty		
2. To	sing		
3. To	dance		
4. Ka	raoke		
5. To	bring (a thing)		
6. To	bring (a person)		
7. To) invite		
8. Piz	zza		
9. Ca	ıke		







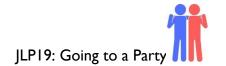
Vocabulary	Translation	Notes/Pictures/Pronunciation Guide (anything to help you)
10. Soda		
II. Ice cream		
12. Balloons		
13. To talk/ to chat		
14. To drive		
15. To walk		
16. Game console		
17. Boardgame		
18. Videogame		
19. Saturday		
20. Weekend		

Concept Check: Potential Verbs

To say that someone can do or knows how to do something in Japanese, we use potential verbs. Watch the video below to review how to conjugate verbs into potential form.








Section 2: Can You Do This?

Instructions: Respond to the following questions using potential verbs.

- 1. 土曜日(どようび)にパーティーにいきますか。
- 2. カラオケをうたいますか。
- 3. おどりますか。
- 4. パーティーにケーキをもってきますか。
- 5. ゲーム機(き)をもってきますか。
- 6. **パーティーに**うんてんしますか。
- 7. たくさんのともだちをしょうたいしますか。
- 8. ともだちとしゃべりますか。
- 9. たくさんソーダをのみますか。
- 10. ビデオケームをしますか。





Section 3: Dialogue Creation

A mutual friend invites you both to a party. Using potential form, discuss whether you can go, what you are able to bring, how you might get there, and what you might do at the party.

Instructions: Use the space below to help create the conversation. The conversation should be 1.5-2.5 minutes. You will record this dialogue in the next section. Ask for help if necessary.

Speaker I:

Speaker 2:

Speaker I:

Speaker 2:

Speaker1:

Speaker 2:

Speaker1:

Speaker 2:

Speaker I:

Speaker 2:

Section 4: Record and Save Your Recording

Instructions: Perform the dialogue you created with your partner. Make sure you do not end your Zoom meeting until you have performed your dialogue with your partner.

Revised on 2/24/2022

4