MT SAN ANTONIO COLLEGE

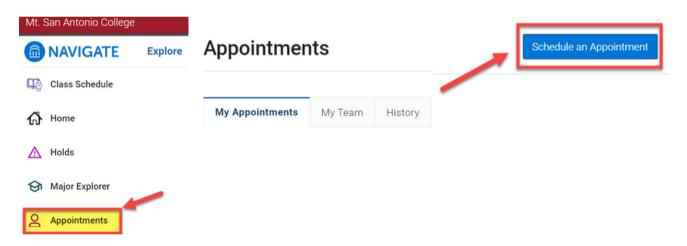
How to Register for a Workshop 5 steps



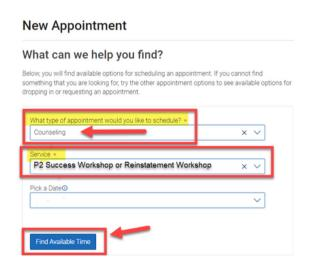
1 Log onto the portal (<u>inside.mtsac.edu</u>). On the **home page**, scroll down to **Navigate** and log-in again.



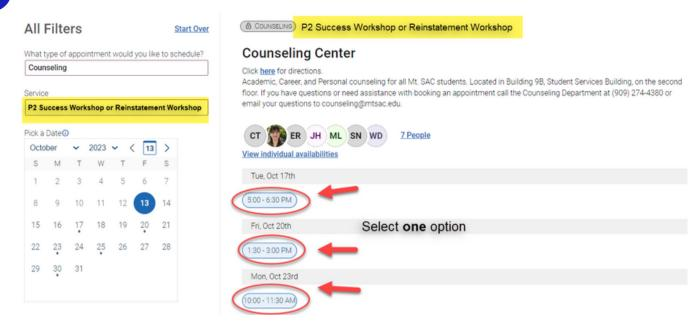
On the left, click on **Appointments** and then choose **Schedule An Appointment.**



- Select your **Workshop** and then **Find** the **Available Time**:
 - a. Type of appointment: Counseling
 - b. **Service:** P2 Success Workshop or Reinstatement Workshop



Select a date and time.



5 Make your selection and press **Schedule**.

